# Tierra AntíguaHOUSING MARKET ANALYSISR E A L T Y IIGREEN VALLEY AREA MARKET REPORTAPRIL 2024

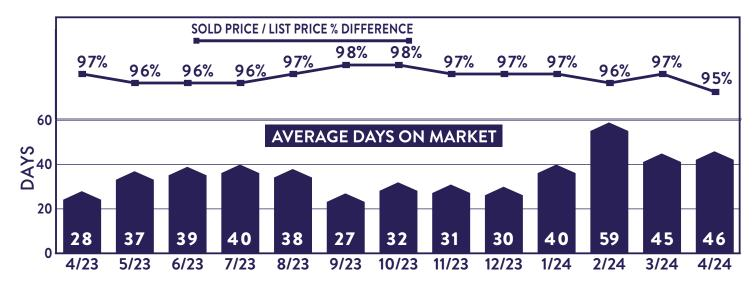
### AVERAGE DAYS ON MARKET VS SALES PRICE/LIST PRICE %

April 2024 Average Days on Market Trend Remained Steady Average Days on Market in April 2024: 46 • Up 2.2% compared to last month

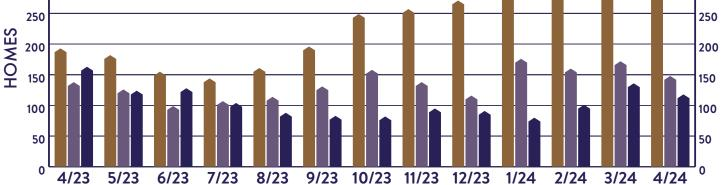
• Up 64.3% compared to last year

April 2024 Sold/Original List Price Ratio was Falling

- Sold/List Price % in April 2024: 95%
- Down 2.1% compared to last month
- Down 2.1% compared to last year



#### HOMES FOR SALE/NEW LISTINGS/SOLD Homes For Sale in April 2024: Homes Listed in April 2024: Homes Closed in April 2024: 341 units 148 units 118 units Down 13.2% compared to last month Down 27.6% compared to last year • Up 1.5% compared to last month • Down 14% compared to last month • Up 76.7% compared to last year • Up 7.2% compared to last year SOLD FOR SALE NEW LISTINGS 350 300





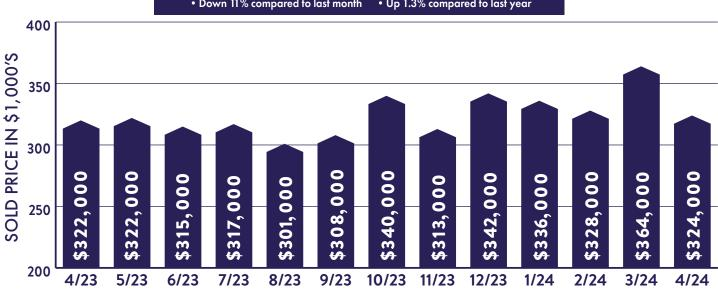
350

300

\*These statistics are based on information obtained from MLSSAZ and using TrendGraphix software for the dates of April 2023 - April 2024. Current Monthly Interest Rate courtesy Nova Home Loans. Information is believed to be reliable, but not guaranteed.

# Tierra AntíguaHOUSING MARKET ANALYSISR E A L T Y I HOUSING MARKET REPORTAPRIL 2024GREEN VALLEY AREA MARKET REPORTAPRIL 2024

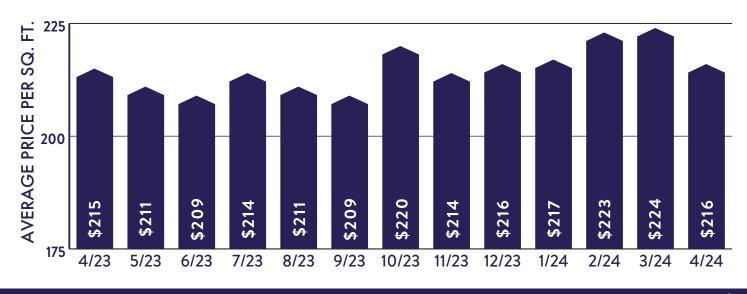
### **AVERAGE SOLD PRICE**



April 2024 Average Sold Price was Neutral Average Sold Price in April 2024: \$324,000 • Down 11% compared to last month • Up 1.3% compared to last year

### SOLD PRICE PER SQUARE FOOT

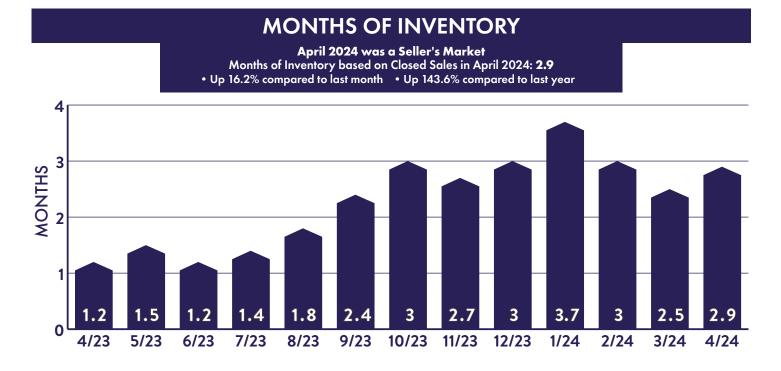
 April 2024 Average Sold Price per Square Footage was Neutral Average Sold Price per Square Footage in April 2024: \$216
 Down 3.6% compared to last month
 Up 0.5% compared to last year



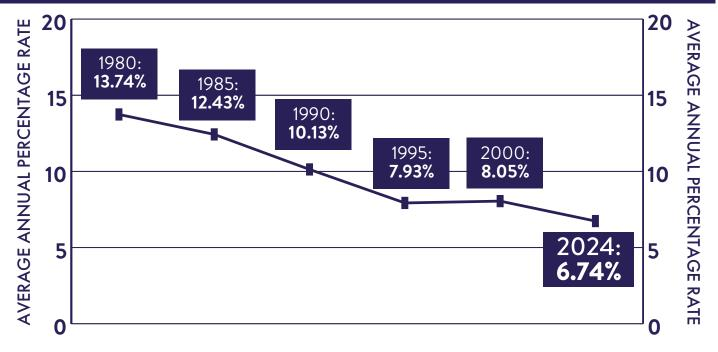


\*These statistics are based on information obtained from MLSSAZ and using TrendGraphix software for the dates of April 2023 - April 2024. Current Monthly Interest Rate courtesy Nova Home Loans. Information is believed to be reliable, but not guaranteed.

# Tierra AntíguaHOUSING MARKET ANALYSISR E A L T Y I HOUSING MARKET REPORTAPRIL 2024GREEN VALLEY AREA MARKET REPORTAPRIL 2024



### **INTEREST RATE TRENDS**



REALTOR\*

\*These statistics are based on information obtained from MLSSAZ and using TrendGraphix software for the dates of April 2023 - April 2024. Current Monthly Interest Rate courtesy Nova Home Loans. Information is believed to be reliable, but not guaranteed.